Spectrum of kinetic plasma turbulence at 0.3-0.9 astronomical units from the Sun

Olga Alexandrova¹, Vamsee Krishna Jagarlamudi^{1,2,3}, Petr

Hellinger^{4,5}, Milan Maksimovic¹, Yuri Shprits⁶ & Andre Mangeney¹

¹LESIA, Observatoire de Paris, Université PSL, CNRS, Sorbonne Université,

Université de Paris, 5 place Jules Janssen, 92195 Meudon, France.

²LPC2E, CNRS, University of Orléans, 3 Avenue de la Recherche Scientifique, 45071 Orleans Cedex 2, France.

³National Institute for Astrophysics-Institute for Space Astrophysics and Planetology,

Via del Fosso del Cavaliere 100, I-00133 Roma, Italy

⁴Astronomical Institute, CAS, Bocni II/1401, Prague CZ-14100, Czech Republic

⁵Institute of Atmospheric Physics, CAS, Bocni II/1401, Prague CZ-14100, Czech Republic and

⁶GFZ German Research Centre for Geosciences,

University of Potsdam, D-14469 Potsdam, Germany.

(Dated: 2 June 2021)

We investigate spectral properties of turbulence in the solar wind that is a weakly collisional astrophysical plasma, accessible to <u>in-situ</u> observations. Using the Helios search coil magnetometer measurements in the <u>fast solar wind</u>, in the inner heliosphere, we focus on properties of the turbulent magnetic fluctuations at scales smaller than the ion characteristic scales, the so-called <u>kinetic plasma turbulence</u>. At such small scales, we show that the <u>magnetic power spectra</u> between <u>0.3 and 0.9 AU</u> from the Sun have a generic shape $\sim f^{-8/3} \exp(-f/f_d)$ where the dissipation frequency f_d is correlated with the Doppler shifted frequency $f_{\rho e}$ of the electron Larmor radius. This behavior is statistically significant: all the observed kinetic spectra are well described by this model, with $f_d = f_{\rho e}/1.8$. Our results indicate that the electron gyroradius plays the role of the dissipation scale and marks the end of the electromagnetic cascade in the solar wind.

I. INTRODUCTION

Astrophysical plasmas are often very rarefied so that the Coulomb collisions are infrequent [e.g., 37] [52]: in contrast to the usual neutral fluids, the collisional dissipation (viscous and resistive) channels are weak, and the Kolomogorov's dissipation scale [23] is ill-defined. Furthermore, the presence of a background magnetic field B_0 introduces a preferred direction [e.g., 42] [43] [54] [58] and allows the existence of propagating incompressible modes (Alfvén waves). The different plasma ion and electron constituents have a number of characteristic (kinetic) scales at which properties of turbulent fluctuations change.

Considering all this complexity, one may wonder whether there is a certain degree of generality in space plasma turbulence. In particular, does the dissipation range have a general spectrum, as is the case in neutral fluid turbulence [18, [23]?

The solar wind plasma, which is accessible to *in-situ* space exploration, has proven to be a very useful laboratory to study the astrophysical plasma turbulence [e.g., $\boxed{12}$]. Since the first early in-situ measurements, [e.g., $\boxed{19}$, our knowledge of the large-scale turbulence in the solar wind has greatly improved, [e.g., $\boxed{12}$] $\boxed{30}$]. There is an extended inertial range of scales at which incompressible magnetohydrodynamics (MHD) phenomenologies $\boxed{9}$, $\boxed{13}$, $\boxed{24}$, similar in spirit to Kolomogorov's phenomenology, may be invoked to understand the formation of a Kolmogorov-like spectrum of magnetic fluctuations $\sim k^{-5/3}$. (Note that satellite measurements are time series, thus, in Fourier space one gets frequency spectra. At the radial distances from the Sun studied

here, any characteristic plasma velocity, except whistler wave phase speed, is less than the solar wind speed V. Thus, one can invoke Taylor's hypothesis and convert a spacecraft-frame frequency f to a flow-parallel wavenumber k in the plasma frame $k = 2\pi f/V$.)

At the short wavelength end of the inertial domain, i.e., at scales of the order of the proton inertial scale $\lambda_p = c/\omega_{pp}$ (where c is the speed of light and ω_{pp} is the proton plasma frequency) the spectrum steepens. At these scales ($\sim 100 \text{ km}$ at 1 AU from the Sun $\boxed{40}$), the MHD approximation is no longer valid; the "heavy" ion (basically, a proton in the solar wind) fluid and the "light" electron fluid behave separately, [e.g., 26, 36, 44]. It is still not completely clear whether the spectral steepening at ion scales is the beginning of the dissipation range or a transition to another cascade taking place between ion and electron scales or a combination of both [e.g., 5, 14 33]. Recent von Kármán-Howarth analyses of direct numerical simulations and *in-situ* observations 7, 26 indicated that the transition from the MHD inertial range to the sub-ion range is due to a combination of the onset of the Hall MHD effect and a reduction of the cascade rate likely due to some dissipation mechanism. Then, the question arises as to how much of the dissipation of the turbulent energy is flowing into the ions and how much is flowing into the electrons. In the vicinity of the electron scales (~ 1 km at 1 AU), the fluid description no longer holds, and the electrons should be considered as particles. The present paper focuses on this short wavelength range, i.e., between the ion scales and a fraction of the electron scales.

The first solar wind observations of turbulence at scales smaller than ion scales (the so-called *sub-ion scales*) were

reported by Denskat et al. [21], using the search coil magnetometer (SCM) on Helios space mission at radial distances $R \in [0.3, 0.9]$ AU from the Sun. From this pioneering work we know that between the ion and electron scales, the magnetic spectrum follows an $\sim f^{-3}$ power law.

Thanks to the Spatio-Temporal Analysis of Field Fluctuations (STAFF) instrument on Cluster space mission 20, 22, which is the most sensitive SCM flown in the solar wind to date, the small scale tail of the electromagnetic cascade at 1 AU could be explored down to a fraction of electron scales $\sim 0.2-1$ km 1, 2 4 5 32 $34 \ 35 \ 50 \ 51$, i.e., up to 1/5 of electron scales. These observations seem confusing at first glance: the spectral shape of the magnetic fluctuations varies from one record to another, suggesting that the spectrum is not universal at kinetic scales 34 50 51. However, as was shown in 31, 35, 48, most of these spectral variations are due to the presence, or absence, of quasi-linear whistler waves with frequencies at a fraction of the electron cyclotron frequency $f_{ce} = eB_0/(2\pi m_e)$ (where e and m_e are the charge and the mass of an electron, respectively) and wave vectors k quasi-parallel to B_0 31. These waves may result from the development of some instabilities associated with either an increase of the electron temperature anisotropy or an increase of the electron heat flux in some regions of the solar wind [56]. In the absence of whistlers, the background turbulence is characterized by low frequencies in the plasma frame and wave vectors mostly perpendicular to the mean field $k \perp B_0$ [32]. This quasi-2D turbulence is convected by the solar wind (with the speed V) across the spacecraft and appears in the satellite frame at frequencies $f = k_{\perp}V/2\pi$. It happens that these frequencies are below but close to f_{ce} , exactly in the range where whistler waves (with $k \parallel B_0$ and $f \simeq (0.1 - 0.2) f_{ce}$) may appear locally. Therefore, the superposition of turbulence and whistlers at the same frequencies is coincidental. If we could perform measurements directly in the plasma frame, these two phenomena would be completely separated in k and f. A possible interaction between turbulence and whistlers is out of the scope of the present paper. We focus here on the background turbulence at kinetic scales only.

A statistical study by Alexandrova et al. $\boxed{4}$ of solar wind streams at 1 AU under different plasma conditions showed that, in the absence of parallel whistler waves, the quasi-2D background turbulence forms a spectrum $\sim k_{\perp}^{-8/3} \exp\left(-k_{\perp}\ell_d\right)$, with a cut-off scale ℓ_d well correlated with the electron Larmor radius $\rho_e = \sqrt{2k_BT_{e\perp}/m_e}/(2\pi f_{ce})$ (where k_B is the Boltzmann constant and $T_{e\perp}$ is the electron perpendicular temperature). Such a spectrum with an exponential correction indicates a lack of spectral self-similarity at electron scales, as in the dissipation range of the neutral flow turbulence. How general is this kinetic spectrum? Is it observed closer to the Sun than 1 AU?

Parker Solar Probe (PSP) observations in the slow wind at 0.17 AU show a spectrum close to $\sim f^{-8/3}$ at

sub-ion scales [6]. In a statistical study of turbulent spectra up to 100 Hz, Bowen et al. [11] determined spectral indices up to 30 Hz, confirming a power law usually observed at 1 AU $\sim f^{-2.8}$ [2] [4] [15] [29] [51]. The PSP–SCM data products up to 100 Hz used in [6] [11] and the instrumental noise level do not allow the resolution of electron scales at 0.17 AU, at least for the types of solar wind and the Sun-spacecraft distances sampled by PSP to date.

In this paper, we analyze magnetic spectra within the [7,700] Hz range at radial distances between 0.3 and 0.9 AU thanks to Helios measurements. Here, for the first time, we provide a turbulent spectrum at electron scales and its simple empirical description at distances from the Sun smaller than 1 AU. The spectrum follows a function similar to that found at 1 AU, indicating generality of the phenomenon.

II. DATA

The SCM instrument on Helios space mission $\boxed{38}$ consists of three orthogonally oriented search coil sensors which are mounted on a boom at a distance of 4.6 m from the center of the spacecraft with the z-sensor parallel to the spin axis and x and y sensors in the spin plane. The wave forms from the sensors are processed in an on-board spectrum analyzer. They pass through 8 band-pass filters which are continuous in frequency coverage and logarithmically spaced. The central frequencies of the 8 channels are 6.8, 14.7, 31.6, 68, 147, 316, 681 and 1470 Hz. The novel feature for the time of construction of the instrument was that the filter outputs were processed by a digital mean-value-computer on board of Helios $\boxed{39}$.

Thus, the instrument provides magnetic spectra for two of three components, (B_y,B_z) and rarely (B_x,B_z) , in the Spacecraft Solar Ecliptic reference frame, which is equivalent to the Geocentric Solar Ecliptic frame [41]. The available Helios-SCM products are the spectra integrated over 8 s. For the present study we use only the spectra of B_y . Indeed, the pre-flight noise level for the B_y spectra matches well the post-flight noise level, which is not the case for B_z . More details on the instrument and data processing can be found in [39].

We have analyzed 246543 individual B_y -magnetic spectra as measured by SCM on Helios–1 with signal-to-noise ratios (SNR) larger than or equal to 2 up to 100 Hz, at radial distances from the Sun $R \in [0.3, 0.9]$ AU Among them, about 2% of the spectra show spectral bumps between the lower hybrid frequency f_{lh} and $\sim 0.25 f_{ce}$ [28]. Such bumps are the signatures of parallel whistler waves as was shown in [31]. The analysis of these spectra with bumps, shows that the signatures of whistlers are mostly present in the slow wind (V < 500 km/s) and their appearance increases with the distance from the Sun [28]. In the fast wind (V > 600 km/s) and close to the Sun, we do not observe signatures of whistlers in 8-s individual spectra of Helios–SCM. Here, we analyze background

turbulence spectra in the fast solar wind, i.e., without signatures of whistler waves.

On the basis of this first analysis of 246543 B_y –spectra with a SNR ≥ 2 up to 100 Hz, we can already say that the background turbulence without signatures of whistlers is commonly observed (98% of the analyzed spectra) and its spectral shape is very similar at different radial distances as we will see below, just the amplitude changes. Turbulent level decreases with radial distance [8] [10] [17] [21] and thus further from the Sun, fewer SCM frequencies are resolved. For the statistical study, we will consider 3344 spectra with a SNR larger than or equal to 3 up to 316 Hz and among them 39 spectra with a SNR \geq 3 up to 681 Hz. All these 3344 spectra are at 0.3 AU.

III. SPECTRAL ANALYSIS

Figure Π (a)-(c) show examples of the most intense B_y -spectra as measured by SCM on Helios-1 at 0.3, 0.6 and 0.9 AU, respectively. For the 3 radial distances from the Sun the raw power spectral densities (PSDs) are shown by red diamonds. The dotted line indicates the noise level of the instrument for the B_y -component. The spectra corrected for the noise contribution by the subtraction of the noise level are shown by blue dots. Vertical red lines give the Doppler shifted kinetic scales. Plasma parameters, characteristic lengths and frequencies corresponding to these spectra are given in Table Π

We perform a least square fit of the 3 corrected spectra with the model function known to describe the kinetic spectrum at 1 AU 4:

$$P_{\text{model}}(f) = Af^{-8/3} \exp(-f/f_d).$$
 (1)

This model has two free parameters: the amplitude of the spectrum A and the dissipation frequency f_d . The result of this fitting is shown by a black solid line in the 3 cases. The corresponding maximal physical frequencies f_{max} (the highest frequency where the SNR is ≥ 3 still verifies (3) together with the results of the fit are given at the end of Table I At 0.3 AU, the spectrum is well resolved up to $f_{max} = 681$ Hz (the 7th out of the 8 SCM frequencies). The electron Larmor radius $\rho_e \simeq 0.4$ km appears at $f_{\rho e} = V/(2\pi \rho_e) = 325$ Hz (see the right vertical red line). Thus, in this case, turbulence is resolved up to a minimal scale of about $\ell_{min} = V/(2\pi f_{max}) = 0.47 \rho_e$ (see the bottom row of Table []). As expected [8] [10] [17] [21], further from the Sun the intensity of the spectra decreases with R: at 0.6 AU, the spectrum is resolved up to 316 Hz and at 0.9 AU, it is resolved only up to 147 Hz. In both cases, nonetheless, the electron Larmor radius is resolved as $\rho_e \sim 1/B_0$ increases with R and the corresponding frequency $f_{\rho e}$ decreases (see vertical red lines in Figure 1 (b) and (c): $f_{\rho e} = 130 \text{ Hz at } 0.6 \text{ AU and } 110 \text{ Hz}$ at 0.9 AU). The observed spectra at 3 radial distances from the Sun are well described by the model, and the dissipation frequency f_d decreases from (183 ± 5) Hz at 0.3 AU to (56 ± 4) Hz at 0.9 AU, following $f_{\rho e}$.

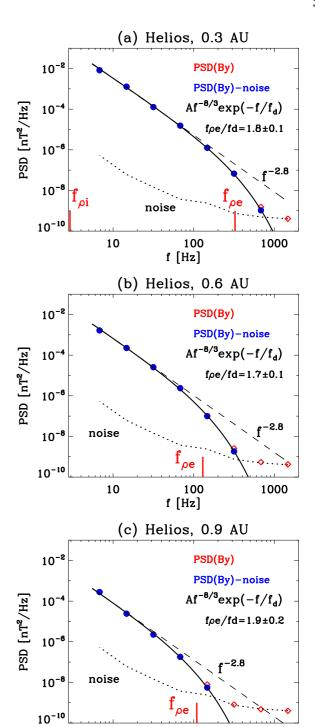


FIG. 1. Examples of the most intense Helios–SCM spectra of B_y component, as functions of the spacecraft-frame frequency f, at (a) 0.3 AU, (b) 0.6 AU and (c) 0.9 AU. For the 3 radial distances, the raw-spectrum is shown by red diamonds, the corrected spectrum, after the subtraction of the noise – by blue dots, the black solid line gives the fit with the model function (1), the dashed line gives $f^{-2.8}$ power-law for comparison and the dotted line indicates the noise level of the Helios-SCM- B_y . Vertical red lines give the Doppler shifted kinetic scales: in (a), ρ_p and ρ_e appear at $f_{\rho p}=2.9$ Hz and $f_{\rho e}=325$ Hz, respectively; in (b) they appear at $f_{\rho p}\simeq 1$ Hz and $f_{\rho e}=130$ Hz, respectively; and in (c) they appear at $f_{\rho p}\simeq 1$ Hz and $f_{\rho e}=110$ Hz, respectively.

100

f [Hz]

1000

10

TABLE I. Plasma parameters, characteristic scales and frequencies, maximal resolved frequency by Helios/SCM, f_{max} , and results of the fit to Eq. $\boxed{1}$ at 3 radial distances from the Sun, corresponding to the spectra in Figure $\boxed{1}$ The two bottom rows indicate a fraction of ℓ_d and ρ_e –scales resolved by these spectra.

R (AU)	0.9	0.6	0.3
$B_0 \text{ (nT)}$	8.5	11.6	32.2
V (km/s)	720	710	740
$n_p \; ({\rm cm}^{-3})$	4.8	7.0	28.4
$T_p \text{ (eV)}$	34.3	51.1	61.2
T_e (eV)	9.3	12.7	12.9
$T_{p\perp}$ (eV)	41.2	67.8	80.3
$T_{e\perp} \; (\mathrm{eV})$	7.0	9.0	12
$\beta_{p,\perp}$	1.1	1.4	0.9
$eta_{e,\perp}$	0.2	0.2	0.13
$\lambda_p \; (\mathrm{km})$	99	82	41
$\rho_p \; (\mathrm{km})$	109	102	40
$\lambda_e \; (\mathrm{km})$	2.3	1.9	1
$\rho_e~(\mathrm{km})$	1.0	0.9	0.4
f_{cp} (Hz)	0.10	0.2	0.5
$f_{\lambda p}$ (Hz)	1.2	1.4	2.9
$f_{\rho p} (\mathrm{Hz})$	1.0	1.1	2.9
$f_{\lambda e}$ (Hz)	50	59	124
$f_{\rho e} (\mathrm{Hz})$	110	130	325
f_{ce} (Hz)	238	325	900
f_{max} (Hz)	147	316	681
$A (nT^2/Hz)Hz^{8/3}$	0.04	0.34	1.63
$\Delta A/A$	2	0.2	0.03
f_d (Hz)	56	58	183
$\Delta f_d/f_d$	0.07	0.04	0.03
f_d/f_{max}	0.38	0.27	0.27
$f_{ ho e}/f_{max}$	0.74	0.40	0.47

From Table \blacksquare one can see that further from the Sun, the relative errors on free parameters of the fit, $\Delta f_d/f_d$ and $\Delta A/A$, increase, while the f_{max} decreases. This error increase is expectable: f_{max} is proportional to the turbulence level, and the lower turbulence level corresponds to the smaller SNR and automatically to a smaller number of frequencies to fit; thus, we get higher errors.

Now let us consider the most intense spectra, i.e., with a SNR that is ≥ 3 up to 681 Hz and with simultaneous measurements of $\boldsymbol{B_0}$. These conditions are verified for 39 spectra at 0.3 AU in the fast wind, measured during the closest approach of Helios to the Sun.

All these spectra are similar to that shown in Figure 1(a). We perform a least squares fit of the 39 spectra with the model function, Eq. (1). The relative errors, $\Delta f_d/f_d$ and $\Delta A/A$, vary between 0.01 and 0.14. The dissipation scale ℓ_d can be estimated using the Taylor hypothesis $\ell_d = V/(2\pi f_d)$. It is found to be correlated with the ρ_e scale with a correlation coefficient C=0.68. The relation $\ell_d \sim 1.8 \rho_e$ is observed (see Figure 2). There is no correlation with the electron inertial length λ_e (C=0.02,

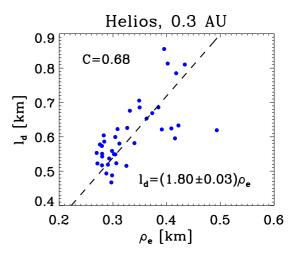


FIG. 2. Results of the fitting procedure of the most intense spectra at 0.3 AU with Eq. (1): dissipation scale $\ell_d = V/2\pi f_d$ as a function of the electron Larmor radius ρ_e ; the linear dependence $\ell_d = 1.8\rho_e$ is indicated by the dashed line, with the correlation coefficient C = 0.68.

not shown). Thus, we can fix f_d in Eq. (1):

$$P_{\text{model}}(f) = Af^{-8/3} \exp(-1.8f/f_{\rho e}).$$
 (2)

Let us now verify whether this simpler model describes a larger statistical sample.

To increase the number of spectra analysed, we now also consider less resolved spectra, i.e., with a signalto-noise ratio larger than 3 up to 316 Hz, and with plasma measurements in the vicinity of the spectra (i.e., the mean field at most within 16 s around the measured SCM spectrum, the electron temperature T_e within about 30 min; and when not available, T_e is taken within a longer time interval but within the same wind type). These conditions are verified for 3344 spectra at 0.3 AU in the fast wind. Probability distribution functions (PDFs) of the mean plasma parameters for the 3344 spectra are shown in Figure 3 with black lines and those for the 39 most intense spectra analyzed above, are shown by green lines. The proton β_p (electron β_e) plasma beta is the ratio between the proton (electron) thermal pressure and the magnetic pressure. From these PDFs, we see that the 39 most intense spectra are observed for the solar wind with V > 650 km/s, for the proton thermal pressure $n_p k_B T_p \geq 0.2$ nPa and for the largest β_p and β_e values of the analyzed data set (for $\beta_p \geq 0.3$ and $\beta_e \geq 0.1$).

Figure (a) displays the 3344 raw B_y spectra, $P_{\text{raw}}(f)$, by crosses. The 39 most intense spectra are marked by green crosses; the noise level for B_y , $P_{\text{noise}}(f)$ is indicated by the dotted line. Figure (b) shows these 3344 spectra corrected for the noise contribution, $P(f) = P_{\text{raw}}(f) - P_{\text{noise}}(f)$, and as functions of f normalised to the Doppler shifted electron Larmor radius frequency, $f_{\rho e} = V/(2\pi\rho_e)$. Let us now superpose all spectra together. Figure (c) shows a 2D histogram calculated with

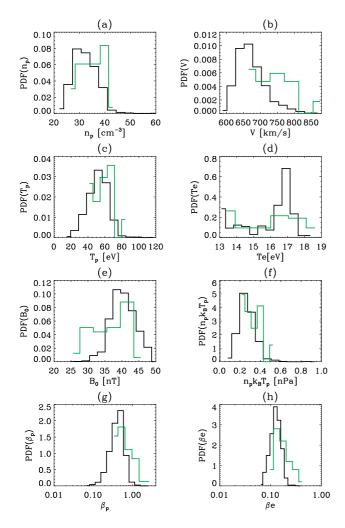


FIG. 3. Probability distribution functions (PDF's) of the mean plasma parameters at 0.3 AU for the 3344 spectra shown in Figure 4 (black lines) and for the 39 most intense spectra (green lines): (a) proton density n_p , (b) solar wind speed V, (c) proton temperature T_p , (d) electron temperature T_e , (e) magnetic field magnitude B_0 , (f) proton thermal pressure $n_p k_B T_p$, (g) proton plasma beta β_p , (h) electron beta β_e .

the spectra of the middle panel and rescaled by their amplitude at $f/f_{\rho e}=0.051$, i.e., $P(f)P_0/P(f_0)$. This means that by construction all spectra pass through the point $(f_0, P_0)=(0.051f_{\rho e}, 10^{-4} {\rm nT^2/Hz})$; the spectrum amplitudes at f_0 are linearly interpolated from the two nearest points. The results do not change if we choose another way to adjust the amplitudes in order to bring the spectra together. This rescaling allows us to fix the last free parameter in Eq. (2), the amplitude to a value A_0 , which is now related to P_0 at f_0 . Thus, we can compare the shape of 3344 spectra with the function

$$P_{\text{model}}(f/f_{\rho e}) = A_0(f/f_{\rho e})^{-8/3} \exp(-1.8f/f_{\rho e}).$$
 (3)

This model passes through the data without any fitting;

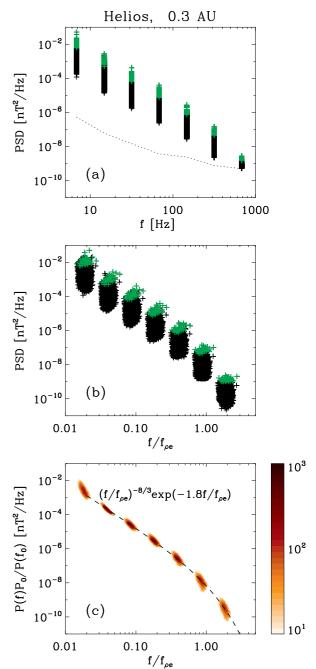


FIG. 4. (a) 3344 individual Helios–1 SCM spectra of B_y as functions of the spacecraft-frame frequency f at 0.3 AU in the fast wind; the 39 most intense spectra are marked by green crosses; the SCM noise for B_y component is indicated by a dotted line. (b) These 3344 spectra corrected for the noise contribution as functions of f normalised to the Doppler shifted electron Larmor radius frequency $f_{\rho e} = V/(2\pi\rho_e)$. (c) The same spectra, rescaled by their amplitude at $f_0 = 0.051 f/f_{\rho e}$ (see the text); the result is shown as a 2D histogram with the number of the data points proportional to the darkness of the red colour. The dashed line displays the model function, Eq. (3).

only the frequency is normalized to $f_{\rho e}$, and the amplitude is rescaled at the point (f_0, P_0) , see the dashed line in Figure $\P(c)$. Note that the dispersion of the data points at the lowest and highest frequency ends can be due to the non simultaneous T_e measurements. Moreover, the lowest frequency can be affected as well by the proximity of the ion characteristic scales, and the highest frequencies can be affected by the SCM noise.

IV. CONCLUSION AND DISCUSSION

These results together with the previous observations at 1 AU $\boxed{4}$, indicate that at kinetic scales smaller than the ion characteristic scales, the spectrum in the fast wind keeps its shape $\sim f^{-8/3} \exp\left(-f/f_d\right)$ independently of the radial distance from the Sun, from 0.3 to 1 AU, with an exponential falloff, reminiscent of the dissipation range of the neutral fluid turbulence. The equivalent of the Kolmogorov scale ℓ_d , where the dissipation of the electromagnetic cascade is expected to take place, is controlled by the electron Larmor radius ρ_e for these radial distances. Precisely, here, with Helios we find $\ell_d \simeq 1.8\rho_e$, and previously, with Cluster at 1 AU, we observed $\ell_d \simeq 1.4\rho_e$ $\boxed{4}$. The constant in front of ρ_e seems to be weakly dependent on R. This will be verified in a future study with PSP and Solar Orbiter.

The equivalence between ℓ_d and ρ_e is not a trivial result. First, the electron Larmor radius is not the only characteristic length at such small scales. Closer to the Sun, the electron inertial length λ_e becomes larger than the Larmor radius ρ_e , but as observed here, it is still with ρ_e and not with λ_e that the "dissipation" scale correlates. Second, in neutral fluids, the dissipation scale ℓ_d is much larger than the mean free path, so that the dissipation range is described within the fluid approximation. In the solar wind between 0.3 and 1 AU, as we showed, ℓ_d is defined by ρ_e scale. In the vicinity of ρ_e the protons are completely kinetic, and electrons start to be kinetic. Third, it appears puzzling that the dissipation scale in space plasma is fixed to a given plasma scale. It is well known in neutral fluids that the dissipation scale ℓ_d depends on the energy injection rate ε and thus on the amplitude of turbulent spectrum in the following way: $A \sim \varepsilon^2/3 \sim \ell_d^{-8/3}$ [e.g., 2] [23]. Is ρ_e independent of the energy injection? We found previously that the turbulent spectrum amplitude is anticorrelated with ρ_e [2]; that is, it seems that the electron Larmor radius is sensitive to the turbulence level and thus to the energy injection. We expect to verify this point with PSP and Solar Orbiter data in future studies.

The results presented here may suggest that around the ρ_e scale the electron Landau damping is at work to dissipate magnetic fluctuations into electron heating: this is found in 3D gyrokinetic simulations [57] and in analytical models of strong kinetic Alfvén wave (KAW) turbulence [46] [53] and can be explained by the weakened cascade model of Howes et al. [27]. However, in

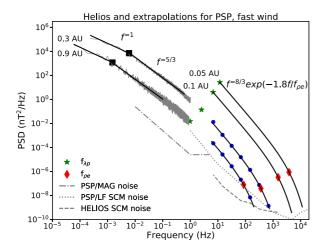
TABLE II. Mean plasma parameters at 4 radial distances from the Sun, corresponding to the spectra in Figure 5

D (ATT)	0.0	0.0	0.1	0.05
R (AU)	0.9	0.3	0.1	0.05
$B_0 \text{ (nT)}$	7 ± 2	41 ± 3	280	990
V (km/s)	705 ± 35	650 ± 40	510	410
$n_p \; ({\rm cm}^{-3})$	4 ± 1	31 ± 4	350	1700
T_p (eV)	21 ± 5	50 ± 9	120	230
T_e (eV)	9 ± 2	15 ± 2	19	25
$T_{p\perp} \; (\mathrm{eV})$	24 ± 5	65 ± 10	-	-
$T_{e\perp} \; (\mathrm{eV})$	7 ± 1	12 ± 1	-	-
β_p	0.8 ± 0.2	0.5 ± 0.1	0.2	0.15
eta_e	0.2 ± 0.1	0.10 ± 0.02	0.04	0.02
$\lambda_p \; (\mathrm{km})$	108 ± 14	39 ± 3	12	6
$\rho_p \; (\mathrm{km})$	101 ± 31	28 ± 3	6	2
$\lambda_e \; (\mathrm{km})$	2.5 ± 0.3	0.9 ± 0.1	0.3	0.1
$\rho_e~(\mathrm{km})$	1.3 ± 0.4	0.3 ± 0.02	0.05	0.02
f_{cp} (Hz)	0.10 ± 0.03	0.6 ± 0.05	4	15
$f_{\lambda p}$ (Hz)	1.0 ± 0.1	2.6 ± 0.3	7	12
$f_{\rho p}$ (Hz)	1.1 ± 0.3	3.6 ± 0.5	14	30
$f_{\lambda e}$ (Hz)	44 ± 6	110 ± 10	300	500
$f_{\rho e}$ (Hz)	90 ± 30	360 ± 40	1530	3800
f_{ce} (Hz)	200 ± 60	1150 ± 80	7800	28000
	*			

these theoretical and numerical works, the particle distributions are assumed to be Maxwellian, which is not the case in solar wind.

It seems that the electron Landau damping is not the only possible dissipation mechanism. Parashar et al. 45 observed that the spectral curvature at electron scales is sensitive to the ρ_e scale (i.e., to β_e) in 2D Particle-in-cell simulations, where the direction parallel to B_0 is not resolved, so that the Landau damping cannot be effective. Rudakov et al. 49 studied the weak KAW turbulence and showed that a non-Maxwellian electron distribution function has a significant effect on the cascade: the linear Landau damping leads to the formation of a plateau in the parallel electron distribution function $f(V_{e\parallel})$, for $V_A < V_{e\parallel} < V_{e,th}$, which reduces the Landau damping rate significantly. These authors studied the nonlinear scattering of waves by plasma particles and concluded that, for the solar wind parameters, this scattering is the dominant process at kinetic scales, with the dissipation starting at the λ_e scale. To date, we have not measured in the solar wind a plateau in $f(V_{e\parallel})$ between the Alfvén speed V_A and the electron thermal speed $V_{e,th}$. Such a distribution may exist, but would be very difficult to observe because of instrumental effects such as the spacecraft potential and photoelectrons. However, it is not clear to what extent the quasi-linear results based on the Landau damping or the weakly non-linear model of Rudakov et al. 49 are relevant when non-linear coherent structures [25], [47] importantly contribute to the turbulent power spectrum on kinetic scales.

Let us now put our observations in a more general context of the solar wind turbulence. Figure 5 shows a complete turbulent spectrum covering the energy containing scales ($\sim f^{-1}$ spectral range), the inertial range at MHD scales ($\sim f^{-5/3}$ range), and the kinetic scales, as ob-



The complete turbulent spectrum from energy injection scales up to the sub-electron scales at 0.3 and 0.9 AU as measured by Helios. The energy containing scales (which correspond to $\sim f^{-1}$ spectrum) and the MHD inertial range ($\sim f^{-5/3}$) are covered by the Helios-MAG instrument (gray lines). The Helios-SCM instrument covers the kinetic scales (blue dots), studied in the present paper. The black solid lines indicate model functions f^{-1} , $f^{-5/3}$ and $f^{-8/3} \exp(-1.8f/f_{\rho_e})$ at different frequency ranges. The two most energetic spectra at high frequencies are the extrapolations of the kinetic spectrum in the fast wind that we expect to measure with PSP at 0.05 and 0.1 AU. The dashed line gives Helios-SCM noise, the dashed-dotted and dotted lines indicate noise levels of the different magnetic sensors on PSP. The Doppler shifted ion inertial length λ_p (green stars) marks the transition from the inertial to the kinetic range; the electron Larmor radius ρ_e (red diamonds) marks the dissipation cutoff.

served at 0.3 and 0.9 AU by Helios in the fast wind. The mean plasma parameters for the time intervals used here are given in Table $\overline{\Pi}$

We expect that the spectral properties we observe are generic for plasma turbulence at sub-ion to electron scales. The two most energetic spectra at high frequencies in Figure 5 are the extrapolations of the kinetic spectrum that we expect to observe in the fast solar wind with PSP at 0.05 and 0.1 AU (see the Appendix for more details). Indeed, the beginning of this kinetic spectrum following an $f^{-8/3}$ -law between ~ 10 and 100 Hz was recently observed by PSP at 35.7 solar radii (0.166 AU) $\boxed{6}$ $\boxed{11}$. Future PSP observations closer to the Sun will show how the empirical picture of the kinetic turbulence

given here may change.

APPENDIX: EXTRAPOLATION OF TURBULENT SPECTRA CLOSER TO THE SUN

To plot the extrapolations of the kinetic spectra at 0.05 and 0.1 AU in Figure 5 we assume that the turbulence level will increase together with the mean field, keeping $\delta B/B_0 \sim \text{const}$, as observed in the solar wind, [e.g., 8 10. In the inner heliosphere, where $\beta < 1$, the end of the Kolmogorov scaling is expected to happen at the proton inertial length λ_p 10, 16 (see green stars). The exponential falloff at the end of the electromagnetic cascade is defined by the local ρ_e , as we confirm in this study. To determine the Doppler shifted frequencies where λ_p and ρ_e will appear in the extrapolated spectra $(f_{\lambda p} = V/2\pi\lambda_p)$ and $f_{\rho e} = V/2\pi\rho_e$), we use plasma parameters (proton density n_p , electron temperature T_e , magnetic field B_0 , and solar wind speed V) extrapolated from the in-situ Helios measurements (from 0.3 to 0.9 AU). These latter extrapolations have been performed by connecting the gradient of the Helios density measurements to the one measured remotely from coronal white light eclipse observations. More precisely, we have retrieved the radial variations of both the electron density $n_e(R)$ (which we assume for simplicity to be equal to $n_p(R)$) and bulk speed V(R) all the way down to the low corona by (i) imposing that the density matches both the 0.3 to 1 AU Helios density observations and the coronal density observations obtained remotely by Sittler and Guhathakurta 55 and (ii) imposing the conservation of the mass flux $n_e(R)V(R)R^2 = \text{const.}$ The plasma parameters used for the extrapolated spectra as well as for the time intervals of the Helios measurements are summarized in Table III

ACKNOWLEDGMENTS

O.A., V.K.J., and M.M. are supported by the French Centre National d'Etude Spatiales (CNES). P.H. acknowledges Grant No. 18-08861S from the Czech Science Foundation. O.A. thanks F. Neubauer and L. Matteini for discussions and C. Lacombe for reading this manuscript.

Data The Helios-1 data are available on the Helios data archive (http://helios-data.ssl.berkeley.edu/).

Software The routine used to fit the data with the model, Eq.(1), is optimize.curve_fit from scipy/python [59].

Correspondence Correspondence should be addressed to O. Alexandrova (email: olga.alexandrova@obspm.fr).

O. Alexandrova, C. Lacombe, and A. Mangeney. Spectra and anisotropy of magnetic fluctuations in the Earth's magnetosheath: Cluster observations. *Annales Geophys*icae, 26:3585–3596, November 2008.

^[2] O. Alexandrova, J. Saur, C. Lacombe, A. Mangeney, J. Mitchell, S. J. Schwartz, and P. Robert. Universality of Solar-Wind Turbulent Spectrum from MHD to Electron Scales. Phys. Rev. Lett., 103(16):165003-+, October

- 2009. doi:10.1103/PhysRevLett.103.165003
- [3] O. Alexandrova, J. Saur, C. Lacombe, A. Mangeney, S. J. Schwartz, J. Mitchell, R. Grappin, and P. Robert. Solar wind turbulent spectrum from MHD to electron scales. Twelfth International Solar Wind Conference, 1216:144–147, March 2010. doi:10.1063/1.3395821
- [4] O. Alexandrova, C. Lacombe, A. Mangeney, R. Grappin, and M. Maksimovic. Solar Wind Turbulent Spectrum at Plasma Kinetic Scales. ApJ, 760:121, December 2012. doi:10.1088/0004-637X/760/2/121
- [5] O. Alexandrova, C. H. K. Chen, L. Sorriso-Valvo, T. S. Horbury, and S. D. Bale. Solar Wind Turbulence and the Role of Ion Instabilities. *Space Sci. Rev.*, 178:101– 139, October 2013. doi:10.1007/s11214-013-0004-8
- [6] S. D. Bale and et al. Highly structured slow solar wind emerging from an equatorial coronal hole. *Nature*, 576: 237–242, 2019. doi:10.1038/s41586-019-1818-7
- [7] Riddhi Bandyopadhyay, Luca Sorriso-Valvo, Alexand ros Chasapis, Petr Hellinger, William H. Matthaeus, Andrea Verdini, Simone Landi, Luca Franci, Lorenzo Matteini, Barbara L. Giles, Daniel J. Gershman, Thomas E. Moore, Craig J. Pollock, Christopher T. Russell, Robert J. Strangeway, Roy B. Torbert, and James L. Burch. In Situ Observation of Hall Magnetohydrodynamic Cascade in Space Plasma. Phys. Rev. Lett., 124(22):225101, June 2020. doi:10.1103/PhysRevLett.124.225101
- [8] H. J. Beinroth and F. M. Neubauer. Properties of whistler mode waves between 0.3 and 1.0 AU from HE-LIOS observations. J. Geophys. Res., 86:7755-7760, September 1981. doi:10.1029/JA086iA09p07755
- [9] S. Boldyrev. On the Spectrum of Magnetohydrodynamic Turbulence. ApJ, 626:L37–L40, June 2005. doi: 10.1086/431649
- [10] S. Bourouaine, O. Alexandrova, E. Marsch, and M. Maksimovic. On Spectral Breaks in the Power Spectra of Magnetic Fluctuations in Fast Solar Wind between 0.3 and 0.9 AU. ApJ, 749:102, April 2012. doi:10.1088/0004-637X/749/2/102
- [11] Trevor A. Bowen, Alfred Mallet, Stuart D. Bale, J. W. Bonnell, Anthony W. Case, Benjamin D. G. Chandran, Alexandros Chasapis, Christopher H. K. Chen, Die Duan, Thierry Dudok de Wit, Keith Goetz, Jasper S. Halekas, Peter R. Harvey, J. C. Kasper, Kelly E. Korreck, Davin Larson, Roberto Livi, Robert J. MacDowall, David M. Malaspina, Michael D. McManus, Marc Pulupa, Michael Stevens, and Phyllis Whittlesey. Constraining Ion-Scale Heating and Spectral Energy Transfer in Observations of Plasma Turbulence. Phys. Rev. Lett., 125(2):025102, July 2020. doi: 10.1103/PhysRevLett.125.025102
- [12] R. Bruno and V. Carbone. The Solar Wind as a Turbulence Laboratory. Living Reviews in Solar Physics, 10:2, May 2013. doi:10.12942/lrsp-2013-2
- [13] B. D. G. Chandran, A. A. Schekochihin, and A. Mallet. Intermittency and Alignment in Strong RMHD Turbulence. ApJ, 807:39, July 2015. doi:10.1088/0004-637X/807/1/39.
- [14] C. H. K. Chen. Recent progress in astrophysical plasma turbulence from solar wind observations. *Jour*nal of Plasma Physics, 82(6):535820602, Dec 2016. doi: 10.1017/S0022377816001124.
- [15] C. H. K. Chen, R. T. Wicks, T. S. Horbury, and A. A. Schekochihin. Interpreting Power Anisotropy Measurements in Plasma Turbulence. ApJ, 711:L79–L83, March

- 2010. doi:10.1088/2041-8205/711/2/L79
- [16] C. H. K. Chen, L. Leung, S. Boldyrev, B. A. Maruca, and S. D. Bale. Ion-scale spectral break of solar wind turbulence at high and low beta. Geophys. Res. Lett., 41: 8081–8088, November 2014. doi:10.1002/2014GL062009.
- [17] C. H. K. Chen, S. D. Bale, J. W. Bonnell, D. Borovikov, T. A. Bowen, D. Burgess, A. W. Case, B. D. G. Chandran, T. Dudok de Wit, K. Goetz, P. R. Harvey, J. C. Kasper, K. G. Klein, K. E. Korreck, D. Larson, R. Livi, R. J. MacDowall, D. M. Malaspina, A. Mallet, M. D. McManus, M. Moncuquet, M. Pulupa, M. L. Stevens, and P. Whittlesey. The Evolution and Role of Solar Wind Turbulence in the Inner Heliosphere. ApJS, 246(2):53, February 2020. doi:10.3847/1538-4365/ab60a3
- [18] S. Chen, G. Doolen, J. R. Herring, R. H. Kraichnan, S. A. Orszag, and Z. S. She. Far-dissipation range of turbulence. *Physical Review Letters*, 70:3051–3054, May 1993. doi:10.1103/PhysRevLett.70.3051
- [19] P. J. Coleman, Jr. Turbulence, Viscosity, and Dissipation in the Solar-Wind Plasma. ApJ, 153:371, August 1968. doi:10.1086/149674
- [20] N. Cornilleau-Wehrlin, P. Chauveau, S. Louis, A. Meyer, J. M. Nappa, S. Perraut, L. Rezeau, P. Robert, A. Roux, C. de Villedary, Y. de Conchy, L. Friel, C. C. Harvey, D. Hubert, C. Lacombe, R. Manning, F. Wouters, F. Lefeuvre, M. Parrot, J. L. Pincon, B. Poirier, W. Kofman, and P. Louarn. The Cluster Spatio-Temporal Analysis of Field Fluctuations (STAFF) Experiment. Space Sci. Rev., 79:107-136, January 1997. doi:10.1023/A:1004979209565.
- [21] K. U. Denskat, H. J. Beinroth, and F. M. Neubauer. Interplanetary magnetic field power spectra with frequencies from 2.4 X 10 to the -5th HZ to 470 HZ from HELIOS-observations during solar minimum conditions. *Journal of Geophysics Zeitschrift Geophysik*, 54:60–67, 1983.
- [22] C. P. Escoubet, R. Schmidt, and M. L. Goldstein. Cluster - Science and Mission Overview. Space Sci. Rev., 79:11– 32, January 1997. doi:10.1023/A:1004923124586
- [23] U. Frisch. Turbulence: The Legacy of A. N. Kolmogorov. Cambridge University Press, Cambridge (UK), 1995.
- [24] P. Goldreich and S. Sridhar. Toward a theory of interstellar turbulence. II. Strong Alfvénic turbulence. ApJ, 438:763-775, January 1995. doi:10.1086/175121.
- [25] A. Greco, S. Perri, S. Servidio, E. Yordanova, and P. Veltri. The Complex Structure of Magnetic Field Discontinuities in the Turbulent Solar Wind. ApJ, 823:L39, June 2016. doi:10.3847/2041-8205/823/2/L39
- [26] Petr Hellinger, Andrea Verdini, Simone Landi, Luca Franci, and Lorenzo Matteini. von Kármán-Howarth Equation for Hall Magnetohydrodynamics: Hybrid Simulations. ApJ, 857(2):L19, April 2018. doi:10.3847/2041-8213/aabc06
- [27] G. G. Howes, J. M. Tenbarge, and W. Dorland. A weak-ened cascade model for turbulence in astrophysical plasmas. *Physics of Plasmas*, 18(10):102305, October 2011. doi:10.1063/1.3646400.
- [28] Vamsee Krishna Jagarlamudi, Olga Alexandrova, Laura Berčič, Thierry Dudok de Wit, Vladimir Krasnoselskikh, Milan Maksimovic, and Štěpán Štverák. Whistler Waves and Electron Properties in the Inner Heliosphere: Helios Observations. ApJ, 897(2):118, July 2020. doi: 10.3847/1538-4357/ab94a1

- [29] K. H. Kiyani, S. C. Chapman, F. Sahraoui, B. Hnat, O. Fauvarque, and Y. V. Khotyaintsev. Enhanced Magnetic Compressibility and Isotropic Scale Invariance at Sub-ion Larmor Scales in Solar Wind Turbulence. ApJ, 763:10, January 2013. doi:10.1088/0004-637X/763/1/10
- [30] K. H. Kiyani, K. T. Osman, and S. C. Chapman. Dissipation and heating in solar wind turbulence: From the macro to the micro and back again. *Philosophical Transactions of the Royal Society of London Series A*, 373(2041):20140155–20140155, Apr 2015. doi: 10.1098/rsta.2014.0155.
- [31] C. Lacombe, O. Alexandrova, L. Matteini, O. Santolík, N. Cornilleau-Wehrlin, A. Mangeney, Y. de Conchy, and M. Maksimovic. Whistler Mode Waves and the Electron Heat Flux in the Solar Wind: Cluster Observations. ApJ, 796:5, November 2014. doi:10.1088/0004-637X/796/1/5
- [32] C. Lacombe, O. Alexandrova, and L. Matteini. Anisotropies of the Magnetic Field Fluctuations at Kinetic Scales in the Solar Wind: Cluster Observations. ApJ, 848:45, October 2017. doi:10.3847/1538-4357/aa8c06
- [33] Tak Chu Li, Gregory G. Howes, Kristopher G. Klein, Yi-Hsin Liu, and Jason M. Tenbarge. Collisionless energy transfer in kinetic turbulence: field-particle correlations in Fourier space. *Journal of Plasma Physics*, 85(4):905850406, August 2019. doi: 10.1017/S0022377819000515.
- [34] A. Mangeney, C. Lacombe, M. Maksimovic, A. A. Samsonov, N. Cornilleau-Wehrlin, C. C. Harvey, J.-M. Bosqued, and P. Trávníček. Cluster observations in the magnetosheath Part 1: Anisotropies of the wave vector distribution of the turbulence at electron scales. *Annales Geophysicae*, 24:3507–3521, December 2006. doi: 10.5194/angeo-24-3507-2006
- [35] L. Matteini, O. Alexandrova, C. H. K. Chen, and C. Lacombe. Electric and magnetic spectra from MHD to electron scales in the magnetosheath. *Mon. No*tices R. Astron. Soc., 466:945–951, April 2017. doi: 10.1093/mnras/stw3163
- [36] W. H. Matthaeus, S. Servidio, and P. Dmitruk. Comment on "Kinetic Simulations of Magnetized Turbulence in Astrophysical Plasmas". Phys. Rev. Lett., 101:149501, 2008. doi:10.1103/PhysRevLett.101.149501
- [37] N. Meyer-Vernet. Basics of the Solar Wind. Cambridge University Press, 2007.
- [38] F. M. Neubauer, H. J. Beinroth, H. Barnstorf, and G. Dehmel. Initial results from the Helios-1 searchcoil magnetometer experiment. *Journal of Geophysics Zeitschrift Geophysik*, 42:599–614, 1977.
- [39] F. M. Neubauer, G. Musmann, and G. Dehmel. Fast magnetic fluctuations in the solar wind - HELIOS I. J. Geophys. Res., 82:3201–3212, August 1977. doi: 10.1029/JA082i022p03201
- [40] Note1. One astronomical unit (AU) is the distance from Earth to the Sun, which is about 1.5×10^{11} m.
- [41] Note2. The Geocentric Solar Ecliptic (GSE) frame has its x-axis pointing from the Earth towards the Sun, the y-axis is chosen to be in the ecliptic plane pointing towards dusk (thus opposing planetary motion), z-axis is normal to the ecliptic plane, northwards.
- [42] S. Oughton and W. H. Matthaeus. Critical balance and the physics of magnetohydrodynamic turbulence. The Astrophysical Journal, 897(1):37, jun 2020. doi: 10.3847/1538-4357/ab8f2a URL https://doi.org/10.

3847%2F1538-4357%2Fab8f2a.

- [43] S. Oughton, E. R. Priest, and W. H. Matthaeus. The influence of a mean magnetic field on three-dimensional magnetohydrodynamic turbulence. Journal of Fluid Mechanics, 280:95–117, 1994. doi: 10.1017/S0022112094002867
- [44] E. Papini, L. Franci, S. Landi, A. Verdini, L. Matteini, and P. Hellinger. Can Hall magnetohydrodynamics explain plasma turbulence at sub-ion scales? Astrophys. J., 870:52, 2019. doi:10.3847/1538-4357/aaf003
- [45] Tulasi N. Parashar, William H. Matthaeus, and Michael A. Shay. Dependence of Kinetic Plasma Turbulence on Plasma β. Astrophys. J. Lett., 864:L21, 2018. doi:10.3847/2041-8213/aadb8b.
- [46] T. Passot and P. L. Sulem. A Model for the Nonuniversal Power Law of the Solar Wind Sub-ion-scale Magnetic Spectrum. ApJ, 812(2):L37, October 2015. doi: 10.1088/2041-8205/812/2/L37
- [47] S. Perri, M. L. Goldstein, J. C. Dorelli, and F. Sahraoui. Detection of Small-Scale Structures in the Dissipation Regime of Solar-Wind Turbulence. *Physical Re*view Letters, 109(19):191101, November 2012. doi: 10.1103/PhysRevLett.109.191101
- [48] O. W. Roberts, O. Alexandrova, P. Kajdič, L. Turc, D. Perrone, C. P. Escoubet, and A. Walsh. Variability of the Magnetic Field Power Spectrum in the Solar Wind at Electron Scales. ApJ, 850:120, December 2017. doi:10.3847/1538-4357/aa93e5.
- [49] L. Rudakov, M. Mithaiwala, G. Ganguli, and C. Crabtree. Linear and nonlinear Landau resonance of kinetic Alfvén waves: Consequences for electron distribution and wave spectrum in the solar wind. *Physics of Plasmas*, 18 (1):012307, January 2011. doi:10.1063/1.3532819.
- [50] F. Sahraoui, M. L. Goldstein, G. Belmont, P. Canu, and L. Rezeau. Three Dimensional Anisotropic k Spectra of Turbulence at Subproton Scales in the Solar Wind. Phys. Rev. Lett., 105:131101-+, September 2010.
- [51] F. Sahraoui, S. Y. Huang, G. Belmont, M. L. Goldstein, A. Rétino, P. Robert, and J. De Patoul. Scaling of the Electron Dissipation Range of Solar Wind Turbulence. ApJ, 777:15, November 2013. doi:10.1088/0004-637X/777/1/15
- [52] C. Salem, D. Hubert, C. Lacombe, S. D. Bale, A. Mangeney, D. E. Larson, and R. P. Lin. Electron properties and coulomb collisions in the solar wind at 1 AU:WindObservations. *The Astrophysical Journal*, 585 (2):1147–1157, mar 2003. doi:10.1086/346185 URL https://doi.org/10.1086%2F346185
- [53] A. Schreiner and J. Saur. A Model for Dissipation of Solar Wind Magnetic Turbulence by Kinetic Alfvén Waves at Electron Scales: Comparison with Observations. ApJ, 835:133, February 2017. doi:10.3847/1538-4357/835/2/133.
- [54] J. V. Shebalin, W. H. Matthaeus, and D. Montgomery. Anisotropy in MHD turbulence due to a mean magnetic field. *Journal of Plasma Physics*, 29:525–547, June 1983.
- [55] Jr. Sittler, Edward C. and Madhulika Guhathakurta. Semiempirical Two-dimensional MagnetoHydrodynamic Model of the Solar Corona and Interplanetary Medium. ApJ, 523(2):812–826, October 1999. doi:10.1086/307742.
- [56] Š. Štverák, P. Trávníček, M. Maksimovic, E. Marsch, A. Fazakerley, and E. E. Scime. Electron temperature anisotropy constraints in the solar wind. J. Geophys. Res., 113:A03103, 2008. doi:10.1029/2007JA012733

- [57] J. M. TenBarge, G. G. Howes, and W. Dorland. Collisionless Damping at Electron Scales in Solar Wind Turbulence. ApJ, 774(2):139, September 2013. doi: 10.1088/0004-637X/774/2/139.
- [58] Andrea Verdini, Roland Grappin, Petr Hellinger, Simone Land i, and Wolf Christian Müller. Anisotropy of Thirdorder Structure Functions in MHD Turbulence. ApJ, 804 (2):119, May 2015. doi:10.1088/0004-637X/804/2/119
- [59] Pauli Virtanen, Ralf Gommers, Travis E. Oliphant, Matt Haberland, Tyler Reddy, David Cournapeau, Evgeni Burovski, Pearu Peterson, Warren Weckesser, Jonathan Bright, Stéfan J. van der Walt, Matthew Brett, Joshua

Wilson, K. Jarrod Millman, Nikolay Mayorov, Andrew R. J. Nelson, Eric Jones, Robert Kern, Eric Larson, C J Carey, İlhan Polat, Yu Feng, Eric W. Moore, Jake VanderPlas, Denis Laxalde, Josef Perktold, Robert Cimrman, Ian Henriksen, E. A. Quintero, Charles R. Harris, Anne M. Archibald, Antônio H. Ribeiro, Fabian Pedregosa, Paul van Mulbregt, and SciPy 1.0 Contributors. SciPy 1.0: Fundamental Algorithms for Scientific Computing in Python. *Nature Methods*, 17:261–272, 2020. doi:10.1038/s41592-019-0686-2.